


19TQ015S

Technical Data Data Sheet N0670, Rev.A



19TQ015S SCHOTTKY RECTIFIER



Features

- 100°C T_J operation
- Low forward voltage drop
- High purity, high temperature epoxy encapsulation for enhanced
- mechanical strength and moisture resistance
- High frequency operation
- Guard ring for enhanced ruggedness and long term reliability
- Terminals finish: Tin Lead-free plated
- This is a Pb Free Device
- All SMC parts are traceable to the wafer lot
- Additional testing can be offered upon request

Applications

- Switching power supply
- Converters
- Free-Wheeling diodes
- Reverse battery protection

Maximum Ratings@Tc=25°C unless otherwise specified

Characteristics	Symbol	Condition	Max.	Units
Peak Repetitive Reverse Voltage Working Peak Reverse Voltage DC Blocking Voltage	V _{RRM} V _{RWM} V _R	-	15	V
Average Rectified Forward Current	lf (AV)	50 % duty cycle at T _C = 80 °C, rectangular waveform	19	А
Peak One Cycle Non-Repetitive Surge Current	I _{FSM}	8.3ms, Half Sine pulse	120	A

Electrical Characteristics:

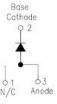
Characteristics	Symbol	Condition	Тур.	Max.	Units
Forward Voltage Drop*	V _{F1}	@ 19A, Pulse, T _A = 25 °C @ 38A, Pulse, T _A = 25 °C	0.34 0.42	0.36 0.46	V
Reverse Current*	I _{R1}	$@V_R = rated V_{R_j} T_J = 25 \ ^{\circ}C$	4	10.5	mA
Junction Capacitance	CT	@V _R = 5V, T _C = 25 °C f _{SIG} = 1MHz	1270	2500	pF
Series Inductance	Ls	Measured lead to lead 5 mm from package body	8.0	-	nH
Voltage Rate of Change	dv/dt	-	-	10,000	V/μs

* Pulse width < 300 $\mu s, \ duty \ cycle < 2\%$

• China - Germany - Korea - Singapore - United States •

http://www.smc-diodes.com - sales@ smc-diodes.com •

Circuit Diagram





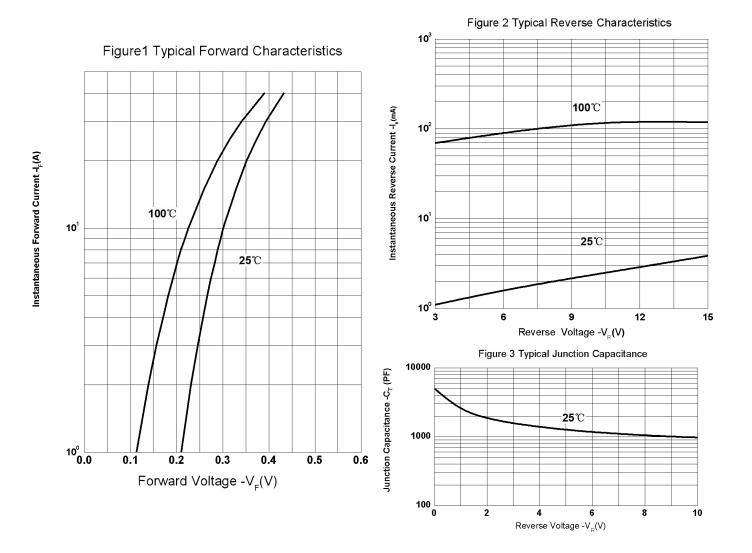


RoHS 🗭

Thermal-Mechanical Specifications:

Characteristics	Symbol	I Condition Specific		Units
Junction Temperature	TJ	-	-55 to +100	°C
Storage Temperature	T _{stg}	-	-55 to +100	°C
Typical Thermal Resistance Junction to Case	R _{θJC}	DC operation	1.2	°C/W
Approximate Weight	wt	-	1.85	g
Case Style	D2PAK			

Ratings and Characteristics Curves



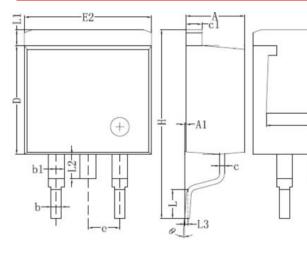
China - Germany - Korea - Singapore - United States http://www.smc-diodes.com - sales@ smc-diodes.com -



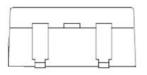
19TQ015S



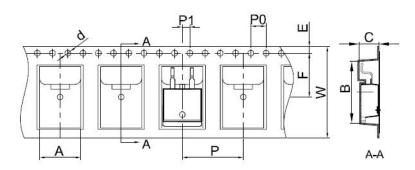
Mechanical Dimensions D²PAK



Symbol	Dimensions in millimeters		
Symbol	Min.	Max.	
А	4.06	4.83	
A1	0	0.26	
b	0.51	0.99	
b1	1.14	1.78	
С	0.31	0.74	
c1	1.14	1.65	
D	8.38	9.65	
D1	6.4		
E1	6.22		
E2	9.65	10.67	
е	2.54BSC		
Н	14.6	15.88	
L	1.78	2.8	
L1	-	1.68	
L2	-	2.2	
L3	0.255BSC		
Θ	0	8°	



Carrier Tape Specification D²PAK



Symbol	Millimeters		
Symbol	Min.	Max.	
A	10.70	10.90	
В	16.03	16.23	
С	5.11	5.31	
d	1.45	1.65	
E	1.65	1.85	
F	11.40	11.60	
P0	3.90	4.10	
Р	15.90	16.10	
P1	1.90	2.10	
W	23.90	24.30	

19

TQ

015 S SSG

YΥ

L

WW

Tube Specification

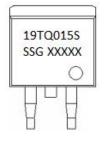
Device	Package	Shipping
19TQ015S	D ² PAK (Pb-Free)	800 pcs/reel
19TQ015STR	D ² PAK (Pb-Free)	800 pcs/reel

For information on tape and reel specifications, including part orientation and tape sizes, please refer to our tape and reel packaging specification.

Marking Diagram

DI

-E1-



Where XXXXX is YYWWL

- = Forward Current (19A)
- = Device Type = Reverse Voltage(15V)
 - = Reverse Volta = Package type
 - = SSG
 - = Year
 - = Week
 - = Lot Number

```
Cautions: Molding resin
Epoxy resin UL:94V-0
```

• China - Germany - Korea - Singapore - United States •

http://www.smc-diodes.com - sales@ smc-diodes.com •



Technical Data Data Sheet N0670, Rev.A

19TQ015S



DISCLAIMER:

1- The information given herein, including the specifications and dimensions, is subject to change without prior notice to improve product characteristics. Before ordering, purchasers are advised to contact the SMC Diode Solutions sales department for the latest version of the datasheet(s).

2- In cases where extremely high reliability is required (such as use in nuclear power control, aerospace and aviation, traffic equipment, medical equipment, and safety equipment), safety should be ensured by using semiconductor devices that feature assured safety or by means of users' fail-safe precautions or other arrangement.

3- In no event shall SMC Diode Solutions be liable for any damages that may result from an accident or any other cause during operation of the user's units according to the datasheet(s). SMC Diode Solution assumes no responsibility for any intellectual property claims or any other problems that may result from applications of information, products or circuits described in the datasheets.
4- In no event shall SMC Diode Solutions be liable for any failure in a semiconductor device or any secondary damage resulting from use at a value exceeding the absolute maximum rating.

5- No license is granted by the datasheet(s) under any patents or other rights of any third party or SMC Diode Solutions.
6- The datasheet(s) may not be reproduced or duplicated, in any form, in whole or part, without the expressed written permission of SMC Diode Solutions.

7- The products (technologies) described in the datasheet(s) are not to be provided to any party whose purpose in their application will hinder maintenance of international peace and safety nor are they to be applied to that purpose by their direct purchasers or any third party. When exporting these products (technologies), the necessary procedures are to be taken in accordance with related laws and regulations..

http://www.smc-diodes.com - sales@ smc-diodes.com •